

Rottweg 17 • D 48683 Ahaus Tel. (0 25 61) 93 84-0 Fax (0 25 61) 93 84 36 Internet: www.ab-maschinen.de E-Mail: info@ab-maschinen.de Schweißtechnik Lagereinrichtungen Industriebedarf Werksvertretungen Gebrauchtmaschinen

## MB POS 1 TW (1008-845905)



Control type konventionell

**Machine no.** 1008-845905

Make MB

Location Ahaus

For heavy industry

When choosing a turntable, it is essential Turning and tilting torque must be taken into account. To note applies to how far the center of gravity of the workpiece is from the The faceplate is away or how far the center of gravity is is eccentric from the center. By means of a Rotary and tilting tables can be used to optimize workpieces position for welding.

- Robust construction.
- Infinitely variable.
- Hand remote control.
- HF protected.

## Furnishing :

- 1 control (integrated)
- 1 wired remote control

## Machine attributes

table load:	1000 kg
table diameter:	900 mm
turning speeds:	0,12 - 1,2 U/min
swivelling range:	0 - 135 Grad
speed:	Kipp 0,35 U/min
welding current:	500 A
dimensions of the machine ca.:	1475 x 1050 x 900 mm

## Machine images







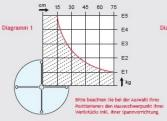


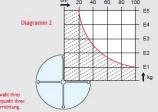


Rottweg 17 • D 48683 Ahaus Tel. (0 25 61) 93 84-0 Fax (0 25 61) 93 84 36 Internet: www.ab-maschinen.de E-Mail: info@ab-maschinen.de Schweißtechnik Lagereinrichtungen Industriebedarf Werksvertretungen Gebrauchtmaschinen









Exzentrisch POS-1TW Diagra

 Diagr

 E1 (in kg)
 200


 E2 (in kg)
 400

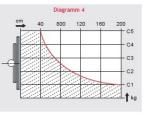
 E3 (in kg)
 600

 E4 (in kg)
 800

 E5 (in kg)
 1.000

Zentrische Last (C)





Zentrisch POS-1TW

C1 (in kg)	200
C2 (in kg)	400
C3 (in kg)	600
C4 (in kg)	800
C5 (in kg)	1.000